

ZACFAT

Flat AmbienT

Technical Documentation

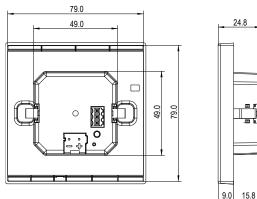
FEATURES

- Temperature probe with 0.5 °C accuracy (@25 °C)
- Dimensions 82 x 82 x 24.8 mm
- Flush mount on back box
- Conformity with the CE directives (CE-mark on the back)

1. Connector	2. Fixing clips	3. Front glass
	2. I ixing onpo	5. I TOTIL 91855

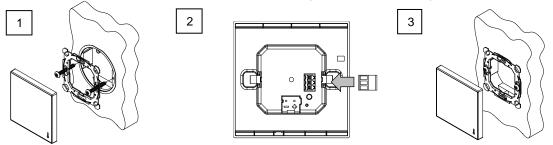
GENERAL SPECIFICATIONS		
CONCEPT	DESCRIPTION	
Operation temperature	0 +55 ⁰C	
Storage temperature	-20 +55 ⁰C	
Operation humidity	5 95 %	
Storage humidity	5 95 %	
Installation	Flush mount on back box	
Weight	68 g	
PCB CTI index	175 V	
Housing material	PC+ABS FR V0 halogen free	
Connection method	Pluggable screw terminal block	
Cable cross-section	0.2-1.5 mm ² (IEC) / 28-14 AWG (UL)	

DIMENSIONS (mm)





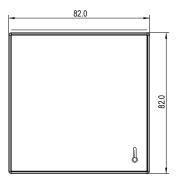
- 1. Fix the metal plate into a square or round flush box by using the screws from the box.
- 2. Plug the connector to the back of the device.
- 3. Fit the device into its final position and check that the strength of the clips is enough to fix the device.



SAFETY INSTRUCTIONS AND ADDITIONAL NOTES

- Installation should only be performed by qualified professionals according to the laws and regulations applicable in each country.
 Do not connect the mains voltage nor any other external voltage to any point of the KNX bus; it would represent a risk for the entire KNX system. The facility must have enough insulation between the mains (or auxiliary) voltage and the KNX bus or the
- wires of other accessories, in case of being installed.
 Keep the device away from water and do not cover it with clothes, paper or any other material while in use.
- The WEEE logo means that this device contains electronic parts and it must be properly disposed of by following the instructions at http://zennio.com/weee-regulation.

Note: This product is just a temperature probe and it is not a KNX device.



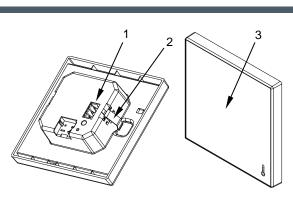


Figure 1. Flat AmbienT

WIRING DIAGRAMS

